CM-400/500

MUSHROOM PUSH SWITCHES

FEATURES

- LARGE, EASY TO OPERATE RED OR GREEN BUTTONS
- 1 5/8" (40 mm) DIAMETERFREE-SPINNING, HEAVY-DUTY
- BUTTON CANNOT BE UNSCREWED
- STAINLESS STEEL, ONE GANG OR TWO GANG FACEPLATE
- UL294 MODELS

- WITH OR WITHOUT LOGOS SCREENED ON FACEPLATE
- UL/CSA APPROVED SWITCH, RATED
 10 AMPS @ 30V DC
- COLOR CODED 18 AWG SPADE CONNECTIONS
- FAST AND EASY TO INSTALL

DESCRIPTION

CAMDEN DOOR CONTROLS CM-400/500 Series mushroom push switches are medium-duty push-button controls. Buttons are available in red, blue, or green (other colors on request), with a 1 5/8" (40 mm) diameter. The buttons are free-spinning, for protection against vandalism. They are supplied with an industrial grade stainless steel faceplate, in one gang or two gang widths.

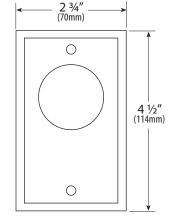
The switches are UL/CSA approved, rated 10 AMPS @ 30V DC. Select models are UL294.

APPLICATION

Camden push switches are designed to control overhead doors, electric locks, electromagnetic locks, electric strikes, automatic doors, and handicap operators. They may also be used for shunting, bypassing alarms, request to exit, timed functions, and many other applications.

The switches are made for high frequency usage, in an indoor or outdoor environment. Easily visible, they are available with one gang or two gang stainless steel mounting plates.

Camden push switches are versatile, and are supplied in numerous configurations to suit varied commercial and industrial applications.



5502 Timberlea Blvd. Mississauga, ON Canada L4W 2T7 • Toll Free: 1 877 226-3369 (CAMDEN9) Tel: (905) 366-3377 • Fax: (905) 366-3378 • E-mail: info@camdencontrols.com • www.camdencontrols.com



0

PUSH

0

CM-420PTE

CM-500/4



MUSHROOM PUSH SWITCHES

ARCHITECTS / ENGINEERS SPECIFICATIONS

The push switches to be used throughout the site/complex shall be CAMDEN DOOR CONTROLS CM-400/500 series push switches.

The button shall be easy to activate, 1 5/8" (40 mm) in diameter. The faceplate shall be constructed of industrial grade stainless steel, and shall be supplied with stainless steel security screws. The push button shall be free-spinning for additional protection against vandalism.

Rating for all electrical contacts, shall be a minimum of 10 amps @ 30 VDC. The switch used shall be a UL/CSA approved type, supplied with color coded spade leads. The switch assembly shall be modular, allowing for up to six distinct functions upon activation of the push-button. The mounting shall employ a bayonet assembly, so that no set screws are required to secure the free spinning button.

ORDERING INFORMATION

All CM-400/500 series Exit switches come with a 1 5/8" mushroom button (red, blue, or green), stainless steel faceplate, modular contact block, 2 socket/slotted screws, and 2 tamperproof screws.

MODEL DESCRIPTION

	SINGLE GANG FACEPLATE
CM-400/1	PLAIN FACEPLATE (NO LOGOS), SPST, N/O
CM-400/2	WHEELCHAIR LOGO, N/O
CM-400/4	Wheelchair logo, push to open logo, Automatic door logo, n/o
CM-400/6	PUSH TO OPEN LOGO, N/O
CM-400/7	PUSH TO EXIT LOGO, N/O
CM-400/8	PUSH TO LOCK LOGO, N/O
CM-420E	PLAIN FACEPLATE, EXIT ENGRAVED ON BUTTON
CM-420PTE	WITH 'PUSH TO EXIT' ENGRAVED ON BUTTON

DOUBLE GANG FACEPLATE

CM-500/1	PLAIN FACEPLATE (NO LOGOS), SPST, N/O
CM-500/2	WHEELCHAIR LOGO, N/O
CM-500/4	WHEELCHAIR LOGO, PUSH TO OPEN LOGO, AUTOMATIC DOOR LOGO, N/O
CM-500/6	PUSH TO OPEN LOGO, N/O
CM-500/8	PUSH TO LOCK LOGO, N/O

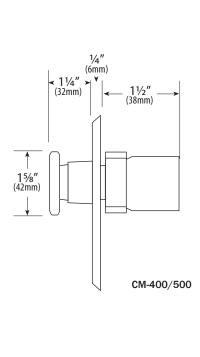
For Contacts, change part number to:

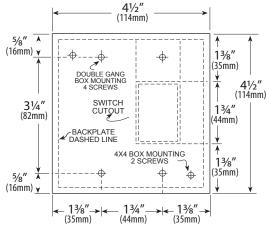
CM-410/510 to obtain N/C contacts instead of N/O contacts;

CM-420/520 to obtain N/O and N/C contacts. (e.g: for a CM-500 series with a green button, N/O and N/C contacts, push-to-open logo, order part number CM-520/6G)

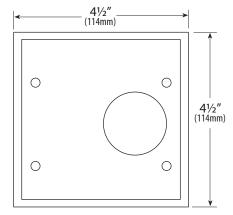
For Color, add:

- 'R' for a RED button
- 'G' for a GREEN button
- 'B' for a BLUE button





CM-500 BACKPLATE



CM-500 FACEPLATE



5502 Timberlea Blvd. Mississauga, ON Canada L4W 2T7 • Toll Free: 1 877 226-3369 (CAMDEN9)
 Tel: (905) 366-3377 • Fax: (905) 366-3378 • E-mail: info@camdencontrols.com • www.camdencontrols.com
 LIT-SP-400&500

